FY 2020 RESULTS STAR CONFERENCE 2021 — SPRING EDITION



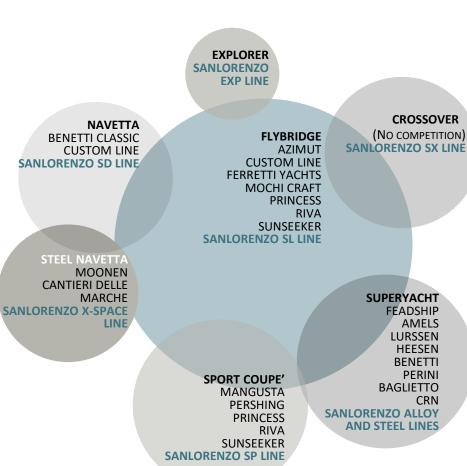


SOLID LEADERSHIP IN LUXURY YACHTING

ONE BRAND, MULTIPLE SEGMENTS

FIRST BRAND DELIVERING 30-40MT YACHTS OVER 2009 -2019





PREMIUM PRICE POSITIONING¹

HIGHER SECOND HAND VALUE RESILIENCY²

UNIQUE "MADE TO **MEASURE" PHILOSOPHY** ALSO IN COMPOSITE **YACHTS**

> THE ONLY BRAND **LEADING BOTH SEGMENTS**

CUMULATIVE 2009-2019 (THE SUPERYACHT TIMES - NOVEMBER 2019)



TOP FIVE BUILD TOP FIVE BUILD COUNTRIES FOR COUNTRIES FOR YACHTS IN OPERATION YACHTS IN BUILD MOTOR SAILING COUNTRY MOTOR SAILING COUNTRY 50 ITALY 108 1 ITALY 1,103 22 0 UNITED 518 46 TAIWAN STATES TURKEY 14 1 UNITED 197 53 3 UNITED KINGDOM KINGDOM TURKEY 141 104 8 0

62

140

NETHERLANDS

UNITED

STATES

Source: Company information and Management assessment.

2 . Source: Superyacht Times - August 2019.

^{1.} Official retail price Sanlorenzo vs. competitors based on official 2019 retail price as of August 2019.

SUPERIOR BUSINESS MODEL



Source: Company filings

^{1.} As of 2020 YE. Group headcount as of 31 December 2020 equal to 513.

^{2.} Companies distributing Sanlorenzo's products with mono-brand approach even in co-presence of other third –party yachts. SANLOREN 20

2021 GLOBAL ORDER BOOK SANLORENZO THE WORLD'S LEADING SINGLE-BRAND SHIPYARD

TOP 20 SHIPYARDS BY LENGTH

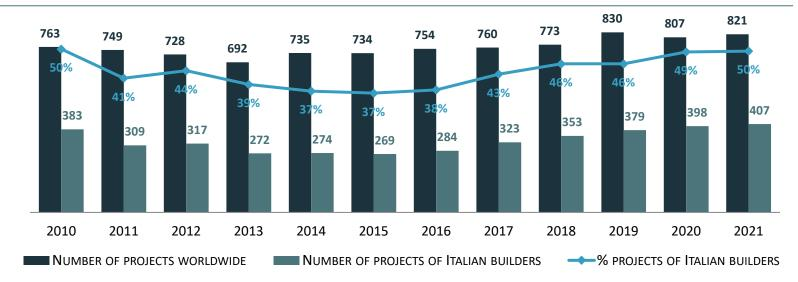
"SANLORENZO SITS IN SECOND
PLACE, BOTH IN NUMBER OF
PROJECTS AND COMBINED LENGTH.
THIS ITALIAN YARD'S PROJECTS ARE
BIGGER ON AVERAGE THAN LAST
YEAR, THANKS TO THE 23
PROJECTS IN ITS SUPERYACHT
DIVISION."

- GLOBAL ORDER BOOK 2021

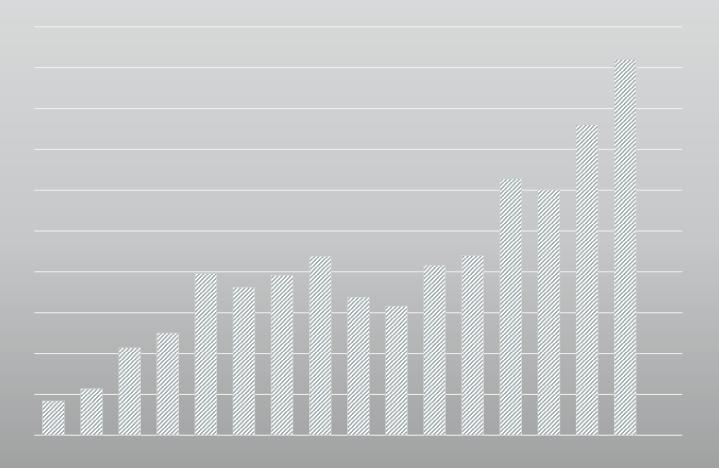
TOP BUILDERS BY LENGTH						
2021 RANK	COMPANY	TOTAL LENGTH (M)	NUMBER OF PROJECTS	AVERAGE LENGTH (M)	NUMBER OF PROJECTS 2020	2 0 2 0 R A N K
1	Azimut-Benetti	3,521	100	35.2	101	1
2	Sanlorenzo	3,089	86	35.9	87	2
3	Feadship	1,162	17	68.4	16	3
4	Ocean Alexander	1,119	35	32.0	31	7
5	Lürssen	1,049	9	116.6	9	5
6	Damen Yachting	1,028	15	68.5	14	6
7	Horizon	721	25	28.8	24	9
8	Overmarine	692	16	43.3	12	10
9	The Italian Sea Group	688	12	57.3	5	NEW ENTRY
10	Heesen Yachts	626	11	56.9	13	8
11	Oceanco	566	5	113.2	3	15
12	Bilgin Yachts	499	7	71.3	5	13

NUMBER OF PROJECTS 2010-2021, YACHTS >24M

ITALY IS NUMBER #1 IN YACHTS
>24M WITH ITS YACHT
MANUFACTURERS HOLDING HALF
OF THE GLOBAL ORDERS



Source: Boat International.



SOLID GROWTH
AND STEADY RESILIENCE

FY 2020 RESULTS

SANLORENZO

PROVEN RESILIENCE

STRONG 2020 RESULTS PROVING ONCE AGAIN THE RESILIENCE AND EFFICACY OF SANLORENZO BUSINESS MODEL, DESPITE THE IMPACT OF COVID-19 AND THE LOCKDOWN IN SPRING

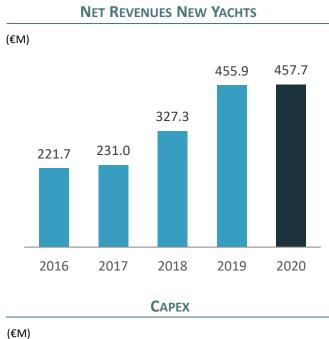
- NET REVENUES NEW YACHTS, STANDING AT €457.7M, SUBSTANTIALLY STABLE COMPARED WITH 2019, DRIVEN BY APAC AND THE AMERICAS
- ADJUSTED EBITDA STANDING AT €70.6M¹, 15.4% MARGIN ON NET REVENUES NEW YACHTS VERSUS 14.5% IN 2019
- **GROUP NET PROFIT** AT **€34.5**M, **+27.7**% VERSUS 2019, 7.5% ON NET REVENUES NEW YACHTS VERSUS 5.9% IN 2019
- INVESTMENTS FOR €30.8M (6.7% ON NET REVENUES NEW YACHTS VERSUS 11.3% IN 2019), WITH ADDED FOCUS ON NEW PRODUCTS
- SOLID FINANCIAL STANDING, WITH **€3.8M NET CASH** AS OF **31** DECEMBER 2020 FROM **€**5.1M NET DEBT AS OF **30** SEPTEMBER 2020
- BACKLOG AS OF 15 MARCH 2021 AT €527.6M, COMPARED TO €408.8M AS OF 31 DECEMBER 2020² WITH A STRONG REBOUND STARTED FROM Q4 2020
- GROWTH EXPECTATIONS FOR 2021, SUPPORTED BY MARKET DYNAMICS AND THE LAUNCH OF 5 NEW MODELS DURING THE YEAR

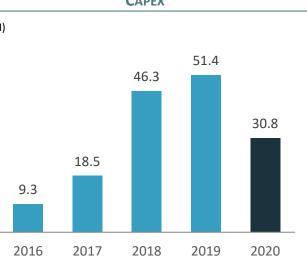


^{1.} Defined as EBIT + D&A, excluding non recurring items. FY 2020 non recurring items of €1.4m, linked to COVID-19 related expenses and non-monetary costs of the stock incentive plans.

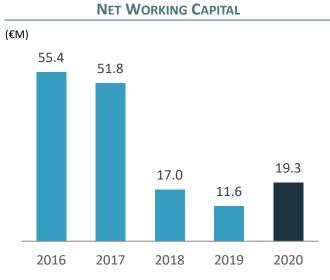
^{2.} Conventionally cleared from the Net Revenues New Yachts generated during the year.

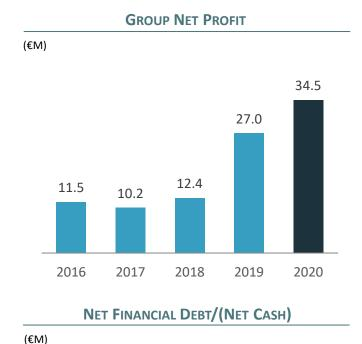
FINANCIAL HIGHLIGHTS FY 2016-2020

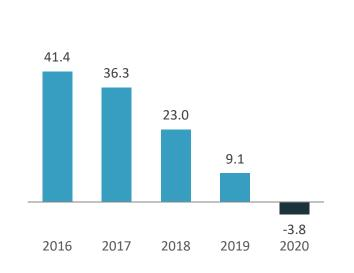




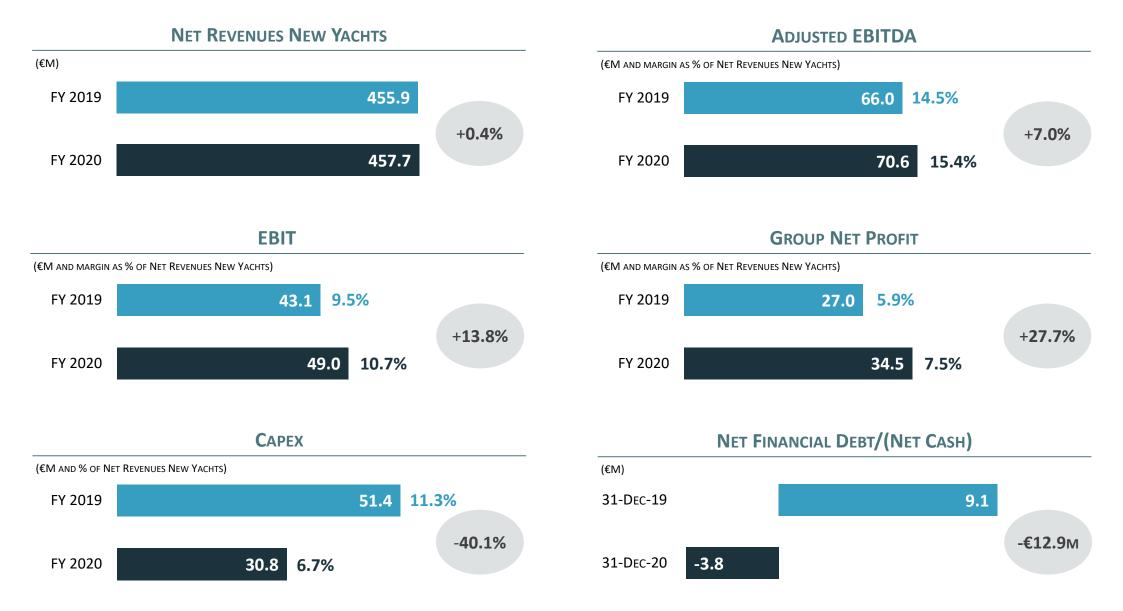








FINANCIAL HIGHLIGHTS FY 2020



NET REVENUES NEW YACHTS

COMMENTARY

NET REVENUES NEW YACHTS AT €457.7M: STABLE VERSUS FY 2019, CONFIRMING OUTLOOK

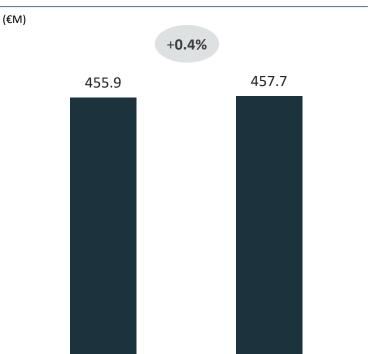
Breakdown by Division

- YACHT +1.0% YOY, DRIVEN BY SALES OF LARGER YACHTS
- SUPERYACHT -9.5% YOY, DUE TO THE RESTRICTIVE MEASURES ON TRAVELS AFFECTING VALIDATION OF PRODUCTION MILESTONES BY SURVEYORS
- BLUEGAME +82.3% YOY, DRIVEN BY THE BGX LINE WITH THE ADDITION OF THE BGX60 LAUNCHED IN 2020

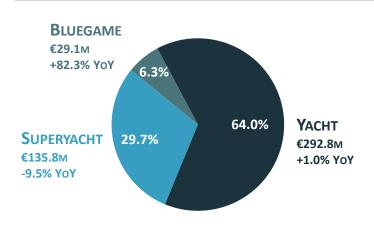
Breakdown by Geography

- **EUROPE** -16.3% YOY, IMPACTED BY THE RESTRICTIVE MEASURES DUE TO THE PANDEMIC
- APAC +42.0% YoY, THANKS TO A QUICKER RECOVERY STARTED IN Q2
- AMERICAS +15.4% YOY, DRIVEN BY A STRONG ACCELERATION IN Q4
- MEA +17.5% YoY

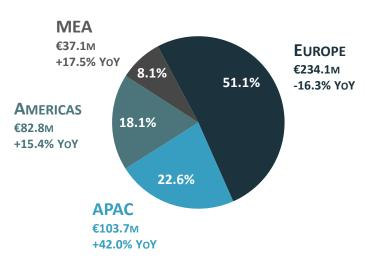
NET REVENUES NEW YACHTS



BREAKDOWN BY DIVISION



BREAKDOWN BY GEOGRAPHY



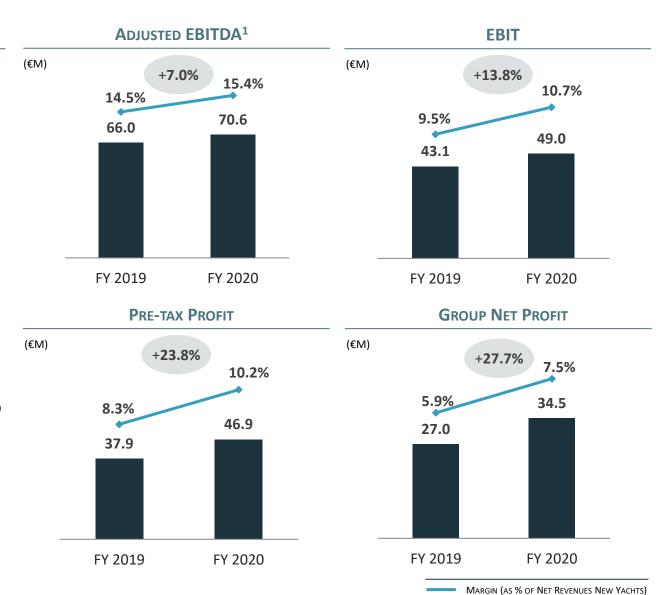
FY 2020

FY 2019

OPERATING AND NET MARGINS

COMMENTARY

- ADJUSTED EBITDA¹ AT €70.6M: +7.0% VERSUS FY 2019, EXCEEDING OUTLOOK
- **EBITDA MARGIN** ON NET REVENUES NEW YACHTS INCREASING FROM 14.5% IN 2019 TO **15.4%** IN 2020 (+0.9%) NOTWITHSTANDING THE IMPACT OF COVID-19, AS A RESULT OF:
 - STEADY SELLING PRICES AND SHIFT IN PRODUCT MIX TOWARDS LARGER YACHTS (YACHT AND BLUEGAME DIVISIONS)
 - INCREASED EFFICIENCY THANKS TO A FULLY OPERATIONAL NEW PRODUCTION CAPACITY AND HIGHER ABSORPTION OF FIXED COSTS
- EBIT AT €49.0m: +13.8% VERSUS FY 2019
 - EBIT Margin on Net Revenues New Yachts increasing from 9.5% in 2019 to 10.7% in 2020, despite a 19.8% increase in D&A due to relevant Capex
- PRE-TAX PROFIT AT €46.9M: +23.8% VERSUS FY 2019, THANKS TO 58.6% REDUCTION IN NET FINANCIAL EXPENSES
- GROUP NET PROFIT AT €34.5M: +27.7% VERSUS FY 2019
 - NET PROFIT MARGIN ON NET REVENUES NEW YACHTS
 INCREASING FROM 5.9% IN 2019 TO 7.5% IN 2020
 - EARNINGS PER SHARE: €1.00, COMPARED TO €0.84 IN 2019²



Defined as EBIT + D&A, excluding non recurring items. FY 2020 non recurring items of €1.4m, linked to COVID-19 related expenses and non-monetary costs of the stock incentive plans. FY 2019 non recurring items of €6.1m, entirely referred to IPO expenses.

^{2.} Calculated as ratio of Group Net Income (as reported) to average number of shares (34,500,000 in 2020 and 32,250,000 in 2019).

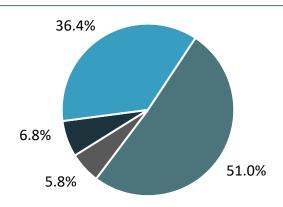


CAPEX

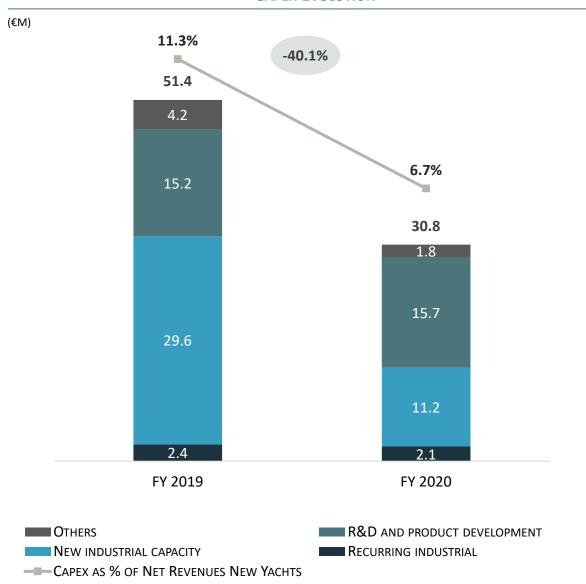
COMMENTARY

- INVESTMENTS AT €30.8M, DOWN BY 40.1% COMPARED TO €51.4M IN 2019
- Investments for additional production capacity decreased from €29.6m in 2019 to €11.2m in 2020 (-62.2%), with the completion of Ameglia shipyard (D2 AREA) in the first months of the year and the acquisition of the Massa shipyard in December¹
- INVESTMENTS IN R&D, SUSTAINABILITY AND PRODUCT DEVELOPMENT INCREASED FROM €15.2M IN 2019 TO €15.7M IN 2020 (+3.3%), DESPITE THE IMPACT OF COVID-19
- Incidence of investments on Net Revenues New Yachts
 DECREASING FROM 11.3% IN 2019 TO 6.7% IN 2020

BREAKDOWN OF 2020 CAPEX BY NATURE



CAPEX EVOLUTION



^{1.} Previously occupied by virtue of a lease agreement with Immobiliare FIPA S.r.l.

CAPEX NEW INDUSTRIAL CAPACITY

EXPANSION OF AMEGLIA D2 SHIPYARD

NEW D2 SHIPYARD

- 10.000 SQM DEDICATED TO THE OUTFITTING OF YACHTS BETWEEN 76 AND 100 FEET
- 24 OUTFITTING STATIONS IN A COMB LAYOUT
- MORE EFFICIENT LOGISTICS WITH "ISLAND TYPE" OUTFITTING STATIONS AND APPROX. 30% REDUCTION IN LEAD TIMES THANKS TO THE ADOPTION OF THE "OPEN HULL" PROCESS
- PRODUCTION CAPACITY UP TO 45 YACHTS PER YEAR

AMEGLIA SHIPYARD EXPANSION PROJECT - KEY FIGURES

- Total area from 75,000 sqm to 135,000 sqm
- Total area dedicated to production from 15,000 sqm to 25,000 sqm
- Total area dedicated to buildings and offices from 1,200 sqm to 2,700 sqm

ACQUISITION OF MASSA SHIPYARD

- ACQUISITION OF THE SHIPYARD IN MASSA ALREADY OCCUPIED BY VIRTUE OF A LEASE AGREEMENT WITH THE PREVIOUS OWNER IMMOBILIARE FIPA S.R.L.
- Two buildings for a total of **19,000 sqm**, already almost fully revamped
- DEDICATED TO THE LAMINATION OF FIBERGLASS AND THE PRODUCTION OF SEMI-FINISHED COMPONENTS (HULL, DECK AND SUPERSTRUCTURE) TO BE TRANSFERRED TO AMEGLIA AND VIAREGGIO FOR THE SUBSEQUENT PRODUCTION PHASES





CAPEX

R&D AND PRODUCT DEVELOPMENT – NEW MODELS INTRODUCED IN 2020

New SX112 Presented at Genoa Boat Show



PROTOTYPE 44ALLOY



New BGX60 Presented at Genoa Boat Show



PROTOTYPE 62STEEL



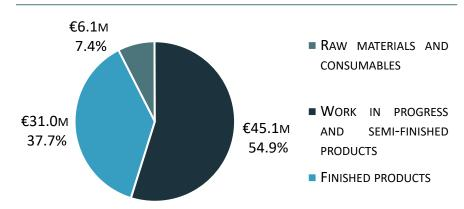
NET WORKING CAPITAL

COMMENTARY

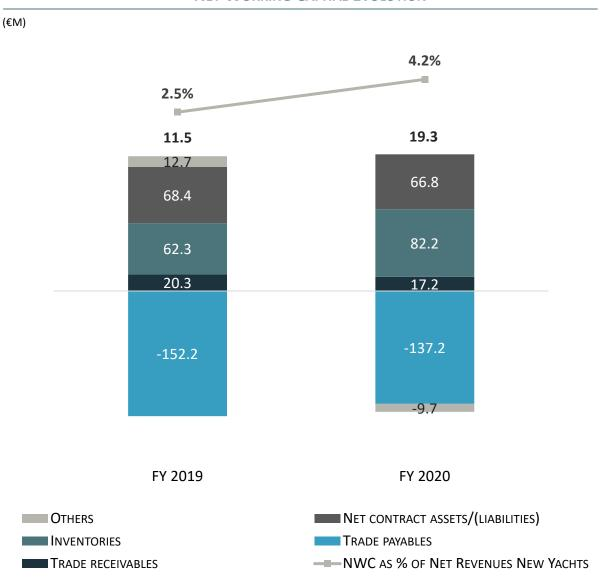
- NET WORKING CAPITAL AT €19.3M AS OF 31 DECEMBER 2020, COMPARED TO €11.5M AS OF 31 DECEMBER 2019
- INCIDENCE ON NET REVENUES NEW YACHTS AT 4.2%, CONFIRMING EFFICIENCY
- INVENTORIES AT €82.2M, AN INCREASE OF €19.9M COMPARED TO €62.3M AS OF 31 DECEMBER 2019
 - WORK IN PROGRESS AND SEMI-FINISHED PRODUCTS UP BY €12.2M VERSUS 31 DECEMBER 2019 AS A RESULT OF INCREASE IN PRODUCTION IN VIEW OF ORDER INTAKE
 - FINISHED PRODUCTS AT €31.0M, INCLUDING €11.8M

 TRADE-IN YACHTS ALREADY SOLD AT THE CLOSE OF THE YEAR
 FOR DELIVERY IN THE FOLLOWING MONTHS

Breakdown of 2020 Inventories



NET WORKING CAPITAL EVOLUTION



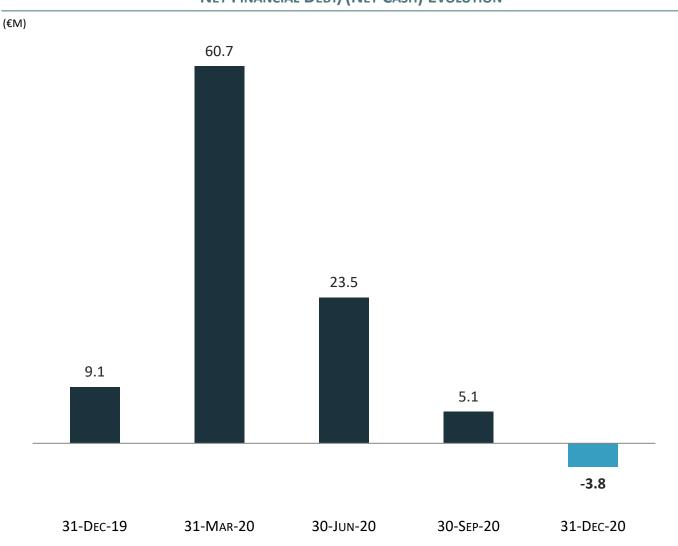


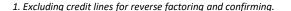
NET FINANCIAL POSITION AND LIQUIDITY

COMMENTARY

NET FINANCIAL DEBT/(NET CASH) EVOLUTION

- €3.8M NET CASH POSITION AS OF 31 DECEMBER 2020
 - FROM €5.1M NET DEBT AS OF 30 SEPTEMBER 2020
 - FROM €9.1M NET DEBT AS OF 31 DECEMBER 2019 AFTER THE IPO
- **EVOLUTION FROM 31 DECEMBER 2019** CONSISTENT WITH BUSINESS SEASONALITY, PROVIDING FOR STRONGER CASH GENERATION IN Q2 AND Q3
- €94.4m Cash & Cash Equivalents as of 31 DECEMBER 2020 COMPARED TO €100.9M AS OF **30 SEPTEMBER 2020**
- UNDRAWN CREDIT LINES EQUAL TO €132.9M¹, FURTHER INCREASED COMPARED TO 30 SEPTEMBER 2020 THANKS TO NEW AGREEMENTS WITH PRIMARY FINANCIAL INSTITUTIONS AND **LOWER UTILISATION**
- TOTAL AVAILABLE CASH (CASH ON HAND AND UNDRAWN CREDIT LINES) EQUAL TO €227.3M







ORDER BACKLOG 2020 QUARTERLY EVOLUTION

(€M)

BACKLOG

31-DEC-19

COMMENTARY

- BACKLOG¹ AS OF 31 DECEMBER 2020

 AMOUNTS TO €408.8M, COMPARED TO

 €444.3M AS OF 31 DECEMBER 2019,

 SHOWING RESILIENCE NOTWITHSTANDING THE

 COVID-19 PANDEMIC AND THE RESTRICTIVE

 MEASURES ON TRAVEL
- BACKLOG RESULT AFFECTED BY REDUCED SALES
 ACTIVITY DUE TO 45-DAY LOCKDOWN AND
 CANCELLATION OF ALMOST ALL BOAT SHOWS
- STRONG ORDER INTAKE IN Q4 (€196.3M),

 THANKS TO MARKET RECOVERY AND THE

 EFFECTS OF THE MARKETING AND COMMERCIAL

 ACTIONS IN PLACE FROM SEPTEMBER, WITH

 PROGRESSIVE RECOVERY OF LIMITED GAP

 VERSUS PREVIOUS YEAR
- €305.1M OF BACKLOG REFERRED TO 2021²

196.3 866.5 64.8 444.3 408.8

ORDER INTAKE GROSS BACKLOG NET REVENUES

31-DEC-20

NEW YACHTS FY 2020

ORDER BACKLOG EVOLUTION

^{2.} Compared to €328.8m related to 2020 out of €444.3m total backlog as of 31 December 2019.



ORDER INTAKE ORDER INTAKE

Q3 2020

Q4 2020

Q2 2020

ORDER INTAKE

Q1 2020

BACKLOG 31-DEC-20

^{1.} Conventionally cleared from the Net Revenues New Yachts generated during the year.

ORDER BACKLOG EVOLUTION FROM 31 DECEMBER 2020

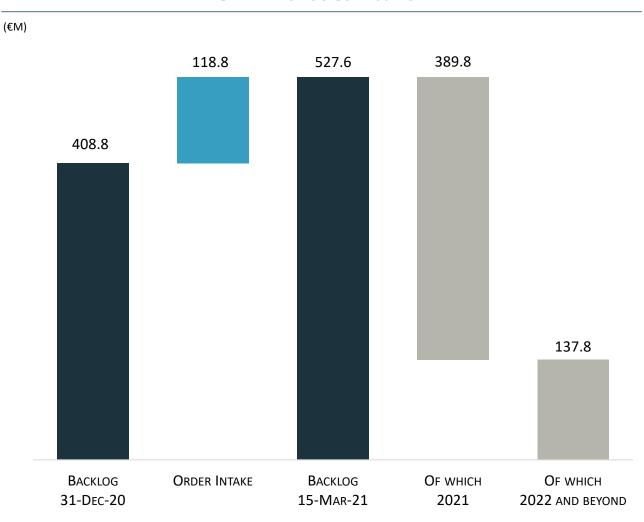
COMMENTARY

- BACKLOG AS OF 15 MARCH 2021 AT €527.6M, COMPARED TO €408.8M AS OF 31 DECEMBER 2020
- **€118.8M OF NEW ORDERS** SINCE THE END OF 2020
- €26.8M INCREASE COMPARED TO €500.8M AS

 OF 31 MARCH 2020, WITH STILL TWO WEEKS OF

 WORK BEFORE THE END OF THE QUARTER
- ABOUT 94% OF BACKLOG COVERED BY FINAL CLIENTS THANKS TO BRAND AWARENESS AND SL CUSTOMER CLUB
- €389.8M OF BACKLOG REFERRED TO 2021¹,
 PROVIDING VISIBILITY ON NET REVENUES NEW
 YACHTS EXPECTED FOR THE YEAR
- **GROWTH EXPECTATIONS FOR 2021,** SUPPORTED BY MARKET DYNAMICS AND THE LAUNCH OF 5 NEW MODELS DURING THE YEAR

ORDER BACKLOG COMPOSITION



Market Update YACHTING INDUSTRY IS POSITIONED FOR GROWTH

SUPERYACHT INVESTOR



Relief at the success achieved in 2020 and the scent of strong demand this year, partly from new entrants, were the twin themes of Superyacht Investor's inaugural Town Hall online meeting last week.

Despite early industry fears of a disastrous year due to Covid-19, the growing perception of superyachts as a haven from the pandemic drove business in sales – particularly in the second half of the year.

Richard Lambert, senior partner – head of Sales, Burgess Yachts summed up the appeal of yachting to both existing owners and new entrants. "In effect, yachts are your own luxury floating island, enabling you to move around wherever you want to go, subject to local regulations," he told delegates.

The benefits did not go unnoticed. December alone saw the completion of 57 yacht sales in the +30m category compared with 42 in the same month of 2019 and 38 in 2018. "We probably saw the strongest end to the year since 2015," said Lambert. In 2020, total worldwide sales of +30m yachts amounted to 409 compared to 406 in 2019 and 436 in 2018. While the charter market saw some recovery in the second half, the sector ended the year 50% below the business that would have been achieved without Covid-19, said Lambert.

"When the pandemic hit, the industry was incredibly concerned about how the year would pan out," he added. "But the year was a lot more encouraging than any of us had expected."

Picking up the theme of new entrants, Jay Tooker, partner and co-head of Yachts, HFW, said: "I wonder if the pandemic will introduce a lot of new people, who were not previously interested in yachting, who used to spend their money on art, cars and other things. A yacht becomes an even more attractive proposition if you can't go anywhere else or do anything else with your time."

'General increase in boating'

HFW's Hong Kong office confirmed Covid-19 had only a limited impact on the Hong Kong yacht sector. Andrew Charlier, partner and co-head of Yachts, HFW explained: "There has been a general increase in boating in the region." Confirmation came from Sanlorenzo, which had reported that 23.5% of its yacht sales last year were made to the Asian market. "So, certain boat sellers are doing very well indeed in Asia," said Charlier.

Some owners in Hong Kong were even returning their yachts from Europe to home waters, he added. Whether this reflected differences in travel restrictions or the changing use of yachts remains unclear.

One global trend beyond doubt was HFW clients re-investing in boats. "We are seeing clients upgrading their yachts," said Charlier. "The effect is that we have a buoyant second-hand market, as owners trade or sell yachts to upgrade to something bigger and better." Lack of inventory – particularly for the larger-sized yachts – was expected to be one of the challenges of 2021.

Another pipeline was detected by Lambert, of Burgess Yachts. "We have always seen charter as people putting their toe in the water before stepping into purchase," he said. "And we did see a number making the transition from charter to ownership. Part of the reason was the freedom and flexibility that ownership offers – they can go whenever they want." It was a freedom that became increasingly attractive as travel restrictions began to lift. "That attraction to safely go yachting – where you are in control of your environment to a much greater degree – appealed to a lot of people who wanted to spend quality time with their family."

Concerns about Brexit were supplanted by Covid-19. HFW's Charlier, who had expected to spend much of the year talking to clients about Brexit but found himself talking about Covid-19 instead. "Brexit was bringing both opportunity and risks to yachting". Lack of clarity on the impact of Brexit on VAT paid yachts is a concern. On a positive note, when cruising the Mediterranean, UK residents with a UK-flagged vessel may be able to apply for temporary admission status, which delivers VAT exemption for private yachts in EU waters. Plus, UK shipyards will offer tax-free refits using inward processing relief for qualifying boats, which they were previously unable to do.

Meanwhile, Brexit could deliver opportunities for EU member states such as Malta. "At the end of last year, Malta announced it had 850 yachts over 24m flagged in Malta, making it the largest flag state in the world," said Charlier. Malta might consider that Brexit offered the opportunity to attract more yachts that may otherwise have gone to the UK/Isle of Man.

'850 yachts over 24m'

Aside from fuelling demand, Covid-19 also frustrated both sales and deliveries.

Prospective buyers, finding it difficult or impossible to conduct visual inspections in person – had to rely on video appraisals. Also, new owners were unable to install their new vessel's crew, creating insurance problems.

Finding it impossible to inspect a yacht in Europe, Florida-based Bob Allen, founder of Robert Allen Law, recruited help from an unexpected source. The prospective buyer was very interested in the yacht's galley, so a local chef was hired to inspect its fittings and equipment. "While the chef was there and had a great sense of smell, we asked her to smell the whole boat," recalled Allen. "And the deal proceeded on the chef's sense of smell."

On a less co-operative footing, Allen reported a big rise in litigation, sparked by first-time buyers' who were ill-prepared for the realities of boat ownership. "We have seen a lot more litigation," said Allen. "It's natural when you have first-time boat buyers—they think it is like buying a Rolls-Royce or a Mercedes. They expect it to run perfectly all the time without realising the incredible complexity of running a yacht." Nevertheless, Allen described 2020 as: "The best year we have ever had."

MULTIPLE LEVERS FOR PROFITABLE GROWTH FOCUS ON NEW MODELS — 2021

SD118 (YACHT DIVISION)



SL90 Asymmetric and Restyling of **SL106A** (Yacht Division)



SL120 ASYMMETRIC (YACHT DIVISION)



BG72 (BLUEGAME DIVISION)



MULTIPLE LEVERS FOR PROFITABLE GROWTH FOCUS ON NEW RANGES — FROM 2022

SP110 OPEN COUPE' NEW LINE (YACHT DIVISION)



X-SPACE NEW LINE (SUPERYACHT DIVISION)



BGM NEW LINE (BLUEGAME)



A STUNNING MOTORYACHT WHICH INCIDENTALLY HAS TWO HULLS.

PLEASE BE PATIENT...

Sustainability as a Fundamental Pillar of Sanlorenzo's Strategy 2020 Non-Financial Statement

OVERVIEW OF 2020 NON-FINANCIAL STATEMENT

- FIRST YEAR OF COMPREHENSIVE REPORTING ON ENVIRONMENTAL, SOCIAL AND GOVERNANCE MATTERS RELATED TO SANLORENZO S.P.A. AND PREPARED IN ACCORDANCE WITH GRI STANDARDS
- STARTING POINT OF A PATH AIMED AT PROGRESSIVELY CONSOLIDATING A BUSINESS MODEL CAPABLE OF GENERATING SHARED VALUE FOR STAKEHOLDERS IN THE LONG TERM, WITH AN INCREASING AWARENESS OF THE MOST RELEVANT SUSTAINABILITY ISSUES THAT THE NAUTICAL SECTOR FACE IN THE NEXT YEARS

MATERIAL TOPICS

ENVIRONMENTAL TOPICS	SOCIAL TOPICS	ECONOMIC TOPICS	
ENERGY CONSUMPTION	HEALTH AND SAFETY PREVENTION	SUPPLY CHAIN MANAGEMENT	
Preservation of marine habitat and biodiversity	Human resources management	Sustainability Governance	
AIR EMISSIONS	EXCLUSIVE RELATIONSHIP WITH THE CUSTOMER	RESEARCH AND DEVELOPMENT	
Waste management			
Water resource management	PROMOTION AND DEVELOPMENT OF THE TERRITORY; RELATIONSHIP WITH LOCAL COMMUNITY	FIGHT AGAINST CORRUPTION	
Sustainable yacht design			

Our objective is to serve as an example in the industry and promote a "Responsible Development" culture to be shared not only across our Group, but also outside the Company, acting to raise the awareness throughout the whole value chain

Sustainability as a Fundamental Pillar of Sanlorenzo's Strategy 2020 Non-Financial Statement - Environment

	2019	2020	2021 AND BEYOND
ENERGY CONSUMPTION	 USE OF GREEN ENERGY THANKS TO THE INSTALLATION OF PHOTOVOLTAIC PANELS IN THE NEW D2 SHIPYARD IN AMEGLIA 	■ INSTALLATION OF THE THERMO-STRIP HEATING SYSTEM IN THE MASSA SHIPYARD	 5-YEAR INVESTMENT PLAN FOR THE INSTALLATION OF SOLAR PANELS IN ALL OTHER SHIPYARDS
PRESERVATION OF MARINE HABITAT AND BIODIVERSITY	■ USE OF PAINTS AND «ANTIFOULDING TREATMENTS» NOT DAMAGING MARINE BIOLOGICAL HABITAT	 PARTNERSHIP WITH THE WATER REVOLUTION FOUNDATION INVOLVEMENT IN THE «YACHT ENVIRONMENTAL TRANSPARENCY INDEX (YETI)» PROJECT 	■ COLLABORATION WITH WATER REVOLUTION FOUNDATION FOR THE REDUCTION OF UNDERWATER NOISE
AIR EMISSIONS	■ «Infusion technique» for the PRODUCTION OF SEMI-FINISHED PRODUCTS IN COMPOSITE	■ LAUNCH OF THE FIRST «LIFE CYCLE ASSESSMENT (LCA)» STUDY	■ IMPLEMENTATION OF LCA ACTIVITIES WITH A «FROM CRADLE TO GRAVE» APPROACH FOR DIFFERENT LINES OF PRODUCTIONS
Waste management	■ ENVIRONMENTAL MANAGEMENT SYSTEM PROVIDED BY ISO 14001:2015 CERTIFICATION IN AMEGLIA SHIPYARD	 Installation of a distiller to reduce the amount of acetone handled as waste in La Spezia shipyard ISO 14001:2015 CERTIFICATION FOR LA SPEZIA AND MASSA SHIPYARDS 	■ COMPLETION OF THE CURRENT ISO CERTIFICATION SYSTEM: ISO 14001:2015 FOR VIAREGGIO SHIPYARD AND ISO 50001:2018 («ENERGY MANAGEMENT SYSTEM») FOR ALL THE SHIPYARDS
WATER RESOURCE MANAGEMENT	■ PRELIMINARY ACTIVITIES FOR THE CONNECTION TO THE MUNICIPAL SEWER FOR THE DISCHARGE OF CIVIL WASTE AT LA SPEZIA SHIPYARD	■ ISO 14001:2015 CERTIFICATION FOR LA SPEZIA AND MASSA SHIPYARDS	■ CONNECTION TO THE PUBLIC SEWER FOR THE DISCHARGE OF CIVIL WASTE AT LA SPEZIA SHIPYARD
Sustainable yacht design	 Insertion of «sandwich» panels to replace part of the fiberglass in the monolithic lamination process Selection of the source of materials (such as teak), furniture and flywood (certified as «formaldehyde-free») 	■ PRELIMINARY STUDY OF «DESIGN FOR DISASSEMBLY» AND «DESIGN FOR RENEWAL»	■ FORMAL APPROACH TO «DESIGN FOR DISASSEMBLY» THROUGH THE DRAFT OF A «SUSTAINABLE DESIGN MANUAL» AIMED AT FORMALISING THE RULES AND CRITERIA TO BE FOLLOWED IN THE DESIGN PHASE

Sustainability as a Fundamental Pillar of Sanlorenzo's Strategy 2020 Non-Financial Statement — Workplace, Marketplace and Local Community

·	VONKI LACE, IVIANKETI LACE AND LOCAL COMMONTH			
	2019	2020	2021 AND BEYOND	
HEALTH AND SAFETY PREVENTION	 OCCUPATIONAL HEALTH AND SAFETY MANAGEMENT SYSTEM (OHSMS) PROVIDED BY UNI EN ISO 45001:2018 STANDARD INFUSION TECHNIQUE EXTENSIVE TRAINING COURSES 	■ INSTALLATION OF AN «EXTRACTION SYSTEM» TO AVOID DISPERSION OF STYRENE EMISSIONS IN THE AIR AT MASSA SHIPYARD	■ To be defined	
HUMAN RESOURCES MANAGEMENT	 SANLORENZO'S «WELFARE MODEL» INCENTIVE TO PARTICIPATION IN TRAINING COURSES OFFERED BY CISITA NUMEROUS CHANNELS FOR RECRUITING, INCLUDING PARTICIPATION AT ORIENTATION DAYS OF VARIOUS UNIVERSITIES EMPLOYEE DEVELOPMENT PATHS WELCOME KIT FOR NEW HIRES 	 IMPLEMENTATION OF «CONSTRUCTIVE LISTENING» INITIATIVES WITH PRAXI MENTORING PROGRAM FOR NEW HIRES UPGRADE OF «MANAGEMENT BY OBJECTIVES (MBO)» POLICIES NEW SECOND LEVEL EMPLOYMENT AGREEMENT WITH IMPROVED CONDITIONS «QUALITATIVE ASSESSMENT» OF TURNOVER THROUGH EXIT INTERVIEWS 	 IMPLEMENTATION OF A STRUCTURED SYSTEM FOR PERFORMANCE EVALUATION OPENING OF A «HR INFORMATION DESK» IN ALL THE SHIPYARDS PROGRAM FOR SOCIAL ASSISTANCE AND PSYCHOLOGICAL SUPPORT FOR EMPLOYEES INTRODUCTION OF ESG OBJECTIVES IN THE MBC SYSTEM 	
PROMOTION AND DEVELOPMENT OF THE TERRITORY	 CONTRIBUTION TO THE CONSTRUCTION OF THE	■ EVENTS IN PARTNERSHIP WITH THE «LERICI PEA» ASSOCIATION (E.G. «LERICI PEA — GOLFO DEI POETI», «CAREER AWARD» TO THE RUSSIAN POETESS OL'GA ALEKSANDROVNA SEDAKOVA)	 Additional intervention on the Magra riverside (Ameglia shipyard) Enlargement on the Tellara land – growth opportunity for Sanlorenzo with positive impact on the territory 	
EXCLUSIVE RELATIONSHIP WITH THE CUSTOMER	 SYSTEMATIC INVOLVEMENT OF CUSTOMERS — THROUGH CONTINUOUS DIALOGUE, ELITE DAYS AND INITIATIVES IN CONNECTION WITH ART, CULTURE AND DESIGN ACCESS TO «SANLORENZO TIMELESS» SERVICE AND INSTALLATION OF «WOSA YACHT SURVEYOR (WYSR)» APPLICATION ON EACH YACHT 	FIRST STEP FOR THE IMPLEMENTATION OF «HIGH-END SERVICES» PACKAGES IN COLLABORATION WITH «HILL ROBINSON» FOR RECRUITING AND TRAINING OF CREWS FOR THE HIGHEST STANDARDS IN TERMS OF SERVICE, SAFETY AND LEISURE ON BOARD	 TRAINING COURSES TO BRAND REPRESENTATIVES IMPLEMENTATION OF FURTHER INNOVATIVE REMOTE ASSISTANCE SOLUTIONS (E.G. SMART HELMET) COMPLETION OF «HIGH-END SERVICES» OFFER: SANLORENZO CHARTER FLEET, CREWS RECRUITED AND TRAINED BY HILL ROBINSON, EVOLUTION OF 	

 TRAINING COURSES TO SERVICE POINTS AND CREWS THROUGH SANLORENZO ACADEMY
 DELIVERY OF "QUALITY BOOKLETS" TO CLIENTS «SANLORENZO TIMELESS» SERVICE

Sustainability as a Fundamental Pillar of Sanlorenzo's Strategy 2020 Non-Financial Statement — R&D, Supply Chain and Sustainability Governance

	2019	2020	2021 AND BEYOND
RESEARCH AND DEVELOPMENT	 DEVELOPMENT OF HYBRID AND DIESEL/ELECTRIC PROPULSIVE SOLUTIONS IN PARTNERSHIP WITH MAJOR PLAYERS RESEARCH FOR THE INTRODUCTION OF SUSTAINABLE ALTERNATIVE MATERIALS (E.G. TO TEAK) 	 RESEARCH FOR THE IMPLEMENTATION OF SOLUTIONS TO REDUCE NOX EMISSIONS DUE TO ENGINE COMBUSTION STUDY ON THE IMPACT OF THE HYBRID SYSTEM IN TERMS OF WEIGHT, COST, SAFETY AND SPACE ON BOARD 	 PARTNERSHIP WITH THE UNIVERSITY OF PISA FOR THE STUDY OF ALTERNATIVE OR COMPLEMENTARY SOLUTIONS TO SELECTIVE CATALYTIC REDUCTION DESIGN AND IMPLEMENTATION OF «ZERO EMISSIONS» SOLUTIONS AT ANCHOR FOR SOME MODELS
Supply chain management	 TRAINING TO SUPPLIERS AND CONTRACTORS WITH SANLORENZO ACADEMY STRUCTURED SELECTION PROCESS IN COMPLIANCE WITH THE LAW AND SANLORENZO'S HEALTH, SAFETY AND ENVIRONMENTAL REQUIREMENTS STRICT CONTROLS OVER THE CORRECT AND TIMELY PAYMENT OF WAGES AND CONTRIBUTIONS BY SUPPLIERS AND COMPLIANCE WITH ACCIDENT PREVENTION REGULATION AND STANDARDS 	 CONTINUOUS MONITORING ACTIVITIES PARTICIPATION TO THE «TABLE FOR THE PREVENTION AND FIGHT AGAINST ILLEGAL HIRING» SET UP BY CONFINDUSTRIA NAUTICA UPDATE OF THE GENERAL TERMS AND CONDITIONS OF THE CONTRACTS WITH STRICTER REQUIREMENTS REGARDING PAYMENT OF SOCIAL CONTRIBUTIONS SUPPLY CHAIN FINANCE SOLUTIONS WITH PRIMARY FINANCIAL INSTITUTIONS 	 IMPOSITION OF CHARGES AND STRICTER OBLIGATIONS ON SUPPLIERS AND CONTRACTORS REGARDING COMPLIANCE WITH LABOUR REGULATION AND PREVENTION OF ACCIDENTS STRENGTHENING OF THE TRAINING ACTIVITIES THROUGH SANLORENZO ACADEMY EXTENSION OF SUPPLY CHAIN FINANCE SOLUTIONS
Sustainability Governance	 ESTABLISHMENT OF THE CONTROL, RISK AND SUSTAINABILITY COMMITTEE AND FORMAL INTEGRATION OF SUSTAINABILITY IN THE GOVERNANCE STRUCTURE AND PROCESSES ESTABLISHMENT OF INTERNAL CONTROL AND RISK MANAGEMENT SYSTEM (SCIGR) AND INTERNAL AUDIT FUNCTION 	 New organisational structure with management figures dedicated to sustainability reporting to the Sustainability Officer Completion of «Risk Control Matrix» 	■ IMPROVEMENT OF THE QUANTITATIVE DATA COLLECTION SYSTEM FOR NON-FINANCIAL REPORTING
FIGHT AGAINST CORRUPTION	 STRUCTURED APPROACH TO POTENTIAL CORRUPTIVE RISK: MODEL PURSUANT TO D.LGS. 231/01; CODE OF ETHICS, WHISTLEBLOWING PROCEDURE, OFAC COMPLIANCE POLICY AUDIT ACTIVITIES BY INTERNAL AUDIT 	 ADOPTION CODE OF CONDUCT AT GROUP LEVEL ADOPTION OF ANTITRUST COMPLIANCE PROGRAM AUDIT ACTIVITIES BY INTERNAL AUDIT 	■ CONTINUOUS MONITORING AND UPDATING OF THE COMPANY'S PROCEDURES

UPDATE ON PERINI NAVI

SITUATION UPDATE

- PERINI NAVI DECLARED BANKRUPT ON 29 JANUARY 2021
- DEBTOR-IN-POSSESSION STATUS (ITALIAN "ESERCIZIO PROVVISORIO")
 WITH NEXT COURT HEARING SCHEDULED ON 22 JUNE 2021 AND
 BIDDING PROCEDURE TO BE OPENED IN THE COMING MONTHS
- FENIX S.R.L. (PREVIOUS OWNER OF PERINI NAVI) FILED AN APPEAL AGAINST THE BANKRUPTCY, WITH COURT HEARING SCHEDULED ON 16 APRIL 2021
- SANLORENZO AND FERRETTI GROUP ANNOUNCED THE CREATION OF A 50-50 JOINT VENTURE TO TAKE OVER PERINI NAVI, ALSO PRELIMINARILY THROUGH A BUSINESS BRANCH LEASE



"Maltese Falcon", 88 metres yacht, first owner: Tom Perkins

RATIONALE BEHIND A POTENTIAL COMBINATION

BRAND AFFINITY

- SANLORENZO AND PERINI NAVI BOTH EXCEL IN PURSUING QUALITY AND DESIGN AS WELL AS MANUFACTURING KNOW-HOW
- COMPLEMENTARY PRODUCT OFFERING (NO OVERLAP) CATERING TO THE SAME SOPHISTICATED CUSTOMER BASE
- POTENTIAL TO UNLOCK RELEVANT INDUSTRIAL SYNERGIES
- THE PERINI NAVI SAILING YACHTS EXPRESS THE MAXIMUM POSSIBLE SUSTAINABILITY, AND THE SYNERGIES REPRESENT FOR SANLORENZO A GREAT OPPORTUNITY TO ACCELERATE ITS RESPONSIBLE DEVELOPMENT PATH UNDERTAKEN WITH THE 2020 NON-FINANCIAL STATEMENT

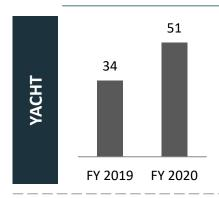
RATIONALE BEHIND THE JOINT VENTURE WITH FERRETTI GROUP

- JOIN FORCES (MANAGEMENT CAPABILITIES AND FINANCIAL RESOURCES) OF TWO MAJOR PLAYERS IN THE YACHTING INDUSTRY TO RESCUE THE COMPANY
- FOSTER A QUICKER RECOVERY OF PRODUCTION THROUGH THE PROPOSED BUSINESS BRANCH LEASE AND MAINTAIN EMPLOYMENT LEVELS
- Pave the way to further potential cooperation initiatives (i.e. R&D)



YACHTS DELIVERED IN 2020

DELIVERIES BY DIVISION





Launch: 1958

Type: Planing / Flybridge

Delivered in 2020: 23 (+8 vs PY)



Launch: 2007

Type: Semi Displacement

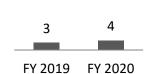
Delivered in 2020: 10 (+7 vs PY)



Launch: 2017

Type: Crossover / Fast Displacement # **Delivered in 2020:** 18 (+2 vs PY)

SUPERYACHT





Launch: 2007

Type: Fast Displacement

Delivered in 2020: 2 (+1 vs PY)



Launch: 2009

Type: Displacement

Delivered in 2020: 1 (stable vs PY)



Launch: 2015
Type: Explorer

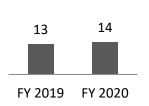
Delivered in 2020: 1 (stable vs PY)

TOTAL SL





BLUEGAME





Launch: 2018

Type: Tender / Chase Boat

Delivered in 2020: 11 (-1 vs PY)

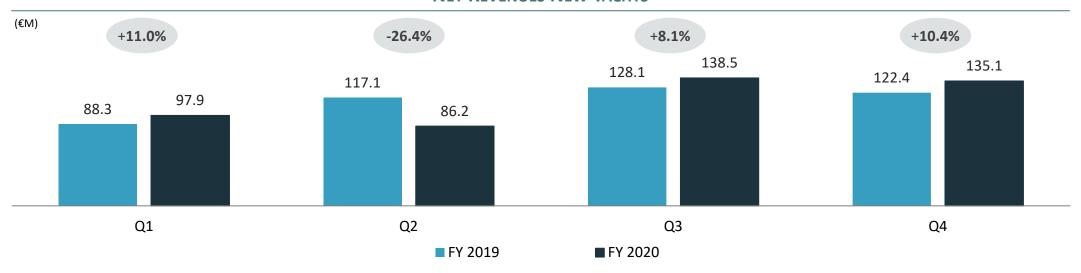


Launch: 2019

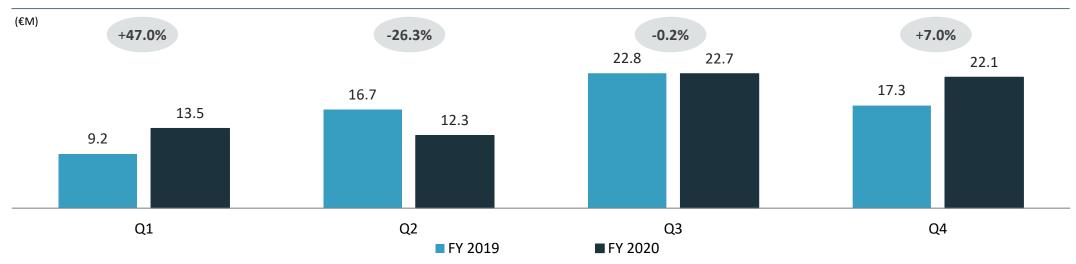
Type: Crossover / Sport Utility # Delivered in 2020: 3 (+2 vs PY)

NET REVENUES NEW YACHTS AND ADJUSTED EBITDA QUARTERLY EVOLUTION

NET REVENUES NEW YACHTS



ADJUSTED EBITDA



RECLASSIFIED CONSOLIDATED INCOME STATEMENT

(€'000)	Year ended 31 December				Change	
	2020	% Net Revenues New Yachts	2019	% Net Revenues New Yachts	2020 vs. 2019	2020 vs. 2019%
Net Revenues New Yachts	457,703	100.0%	455,935	100.0%	1,768	+0.4%
Net revenues from pre-owned boats, maintenance and other services	69,765	15.2%	50,309	11.0%	19,456	+38.7%
Other income	5,728	1.3%	3,445	0.8%	2,283	+66.3%
Operating costs	(462,561)	(101.1)%	(443,671)	(97.3)%	(18,890)	+4.3%
Adjusted EBITDA	70,635	15.4%	66,018	14.5%	4,617	+7.0%
Non-recurring costs	(1,399)	(0.3)%	(6,054)	(1.3)%	4,655	-76.9%
EBITDA	69,236	15.1%	59,964	13.2%	9,272	+15.5%
Depreciation and amortisation	(20,208)	(4.4)%	(16,868)	(3.7)%	(3,340)	+19.8%
EBIT	49,028	10.7%	43,096	9.5%	5,932	+13.8%
Net financial expense	(2,174)	(0.5)%	(5,251)	(1.2)%	3,077	-58.6%
Adjustments to financial assets	34	0.0%	32	0.0%	2	+6.3%
Pre-tax profit	46,888	10.2%	37,877	8.3%	9,011	+23.8%
Income taxes	(12,480)	(2.7)%	(11,059)	(2.4)%	(1,421)	+12.8%
Net profit	34,408	7.5%	26,818	5.9%	7,590	+28.3%
Net (profit)/loss attributable to non-controlling interests	100	0.0%	212	0.0%	(112)	-52.8%
Group net profit	34,508	7.5%	27,030	5.9%	7,478	+27.7%

RECLASSIFIED CONSOLIDATED STATEMENT OF FINANCIAL POSITION

(€′000)	31 December	31 December	Change	
	2020	2019	2020 vs. 2019	2020 vs. 2019%
USES				
Goodwill	8,667	8,667	-	-
Intangible assets with a finite useful life	36,434	35,404	1,030	+2.9%
Property, plant and equipment	112,491	102,598	9,893	+9.6%
Other equity investments and other non-current assets	412	379	33	+8.7%
Net deferred tax assets	6,538	3,008	3,530	+117.4%
Non-current employee benefits	(845)	(796)	(49)	+6.2%
Non-current provisions for risks and charges	(1,389)	(913)	(476)	+52.1%
Net fixed capital	162,308	148,347	13,961	+9.4%
Inventories	82,214	62,311	19,903	+31.9%
Trade receivables	17,233	20,269	(3,036)	-15.0%
Contract assets	112,938	87,889	25,049	+28.5%
Trade payables	(137,238)	(152,189)	14,951	-9.8%
Contract liabilities	(46,156)	(19,442)	(26,714)	+137.4%
Other current assets	30,434	46,007	(15,573)	-33.8%
Current provisions for risks and charges	(12,679)	(9,299)	(3,380)	+36.3%
Other current liabilities	(27,492)	(23,999)	(3,493)	+14.6%
Net working capital	19,254	11,547	7,707	+66.7%
NET INVESTED CAPITAL	181,562	159,894	21,668	+13.6%
SOURCES				
Net financial position	(3,829)	9,063	(12,892)	-142.2%
Equity	185,391	150,831	34,560	+22.9%
TOTAL SOURCES	181,562	159,894	21,668	+13.6%

CONSOLIDATED CASH FLOW STATEMENT AND NET FINANCIAL POSITION

RECLASSIFIED CASH FLOW STATEMENT

(€'000)	31 December 2020	31 December 2019
EBITDA	69,236	59,964
Taxes paid	(11,288)	(8,788)
Changes in inventories	(19,903)	(22,988)
Change in net contract assets and liabilities	1,665	(26,610)
Change in trade receivables and payments on account to suppliers	1,648	8,689
Change in trade payables	(14,951)	38,870
Change in provisions and other assets and liabilities	19,592	4,051
Operating cash flow	45,999	53,187
Change in non-current assets (Capex)	(30,821)	(51,447)
Business acquisitions and other changes	(251)	201
Free cash flow	14,926	1,941
Net financial expense	(2,187)	(5,292)
Other changes in Shareholders' Equity	152	17,251
Change in net financial position	12,892	13,900
Beginning net financial position	9,063	22,963
Ending net financial position	(3,829)	9,063

NET FINANCIAL POSITION

(€′000)	31 December 2020	31 December 2019
Cash and cash equivalents	(94,359)	(60,186)
Other liquid assets	-	-
Securities held for trading	-	-
Cash	(94,359)	(60,186)
Current financial receivables	(647)	(6,654)
Current bank payables	218	370
Current portion of debt	25,572	17,394
Other current financial payables	2,642	1,530
Current financial debt	28,432	19,294
Net current financial debt	(66,574)	(47,546)
Non-current bank payables	57,932	54,706
Bonds issued	-	-
Other non-current payables	4,813	1,903
Non-current financial debt	62,745	56,609
Net financial position	(3,829)	9,063

NOTICE TO RECIPIENT

This presentation is being provided to you solely for your information and it may not be reproduced or redistributed to any other person.

The information contained in this presentation, which has been prepared by Sanlorenzo S.p.A. (the "Company") and its consolidated subsidiaries (together, the "Group") and it is under the responsibility of the Company, does not constitute or form part of any offer to sell or issue or invitation to purchase or subscribe for, or any solicitation of any offer to purchase or subscribe for, any securities of the Company, nor shall it or any part of it nor the fact of its distribution form the basis of, or be relied on in connection with, any contract or investment decision. The information and opinions contained in this document are provided as at the date of the presentation and are subject to change. Neither the Company nor the Group are under any obligation to update or keep current the information contained in this presentation.

The director in charge of preparing the corporate accounting documents, Attilio Bruzzese, declares that pursuant to and for the purposes of article 154-bis, paragraph 2 of Italian Legislative Decree no. 58 of 1998, the accounting information contained in this document corresponds to company documents, ledgers and accounting records.

Forward-Looking Statements: this document may include projections and other "forward-looking" statements within the meaning of applicable securities laws. In particular, all statements that address expectations or projections about the future, including statements about operating performance, market position, industry trends, general economic conditions, expected expenditures, cost-savings, synergies and financial results, are forward-looking statements. Consequently, any statements contained herein that are not statements of historical fact are forward-looking statements.

Forward-looking statements are based on assumptions and current expectations and involve a number of known and unknown risks, uncertainties and other factors that could cause actual results, levels of activity, performance or achievements to be materially different from any future results, levels of activity, performance or achievements expressed or implied by such forward-looking statements. Accordingly, actual events or results or actual performance of the Company or the Group may differ significantly, positively or negatively, from those reflected or contemplated in such forward-looking statements made herein. The Group expressly disclaims any duty, undertaking or obligation to update publicly or release any revisions to any of the information, opinions or forward looking statements contained in this document to reflect any events or circumstances occurring after the date of the presentation of this document. No representation or warranty is made as to the achievement or reasonableness of, and no reliance should be placed on, such forward-looking statements.

Any reference to past performance or trends or activities of the Company shall not be taken as a representation or indication that such performance, trend or activity will continue in the future.

This presentation contains alternative performance indicators that are not recognized by IFRS. Different companies and analysts may calculate these non-IFRS measures differently, so making comparisons among companies on this basis should be done very carefully. These non-IFRS measures have limitations as analytical tools, are not measures of performance or financial condition under IFRS and should not be considered in isolation or construed as substitutes for operating profit or net profit as an indicator of our operations in accordance with IFRS.